
# Selection diagram



## Code structure

Attention! The feasibility of a code number does not mean the effective availability of a product. Please contact our sales office.

# E2 1ILA210

#### Fixing ring and shaped ring Engraving 1 Plastic ring (standard) o no engraving (standard) 2 Plastic fixing ring and shaped ring IT7 IN SERVIZIO IT8 ERROR 3 Metal ring L54 1 4 Metal fixing ring and shaped ring .... Other engravings on request. See page 148. Lens shape Lens colour A level, smooth 0 without lens 2 white 3 red green **5** yellow 6 blue 8 orange



#### Main features

- Protection degrees IP67 and IP69K
- Customisation with symbols available
- Replaceable coloured lens

## **Quality marks:**

**(€ (® .(**€



IMQ approval: CA02.04806 UL approval: E131787

EAC approval: RU C-IT.YT03.B.00035/19

#### **Technical data**

#### General data

Protection degree: IP67 acc. to EN 60529
IP69K acc. to ISO 20653

Ambient temperature: -25°C ... +70°C

Lighting type: Combined with lighting unit with LED series E2 LP●●●●, E2 LF●●●●

Tightening torque of the fixing ring: 2 ... 2.5 Nm Utilization requirements: see page 149

#### In compliance with standards:

IEC 60947-1, IEC 60947-5-1, IEC 60204-1, EN 60947-1, EN 60947-5-1, EN 60204-1, EN 50581, UL 508, CSA 22-2 N°14.

#### Compliance with the requirements of:

Low Voltage Directive 2014/35/EU, EMC Directive 2014/30/EU, RoHS Directive 2011/65/EU.

#### Features approved by UL

For Use on a Flat Surface of a Type 1, 4X, 12 and 13 Tightening torque 2.0 Nm

#### **General data**

## Protection degrees IP67 and IP69K

IP69K IP67

These devices are designed to be used in the toughest environmental conditions and they pass the IP67 immersion test acc. to EN 60529. They can therefore be used in all environments where maximum protection

degree of the housing is required. Due to their special design, these devices are suitable for use in equipment subjected to cleaning with high pressure hot water jets. These devices meet the IP69K test requirements according to ISO 20653 (water jets with 100 bar and 80°C).

### Customisable



In order to suit various customer requests and different kinds of application, Pizzato Elettrica offers the possibility to customize the indicator lights with symbols, inscriptions and interchangeable lenses with different colours.

#### Metal fixing ring



The fixing ring in metal is particularly suitable for those applications which require tighter fitting of the panel-mounted device, such as for example in metal panels having holes without reference notches.


#### Shaped ring



The shaped ring can be used when no label holder or other devices are applied; it prevents dirt and other residues from settling between the indicator and the panel or housing.

This turns out to be particularly useful in the sectors where high standards of cleanness and hygiene are required.

# **Combination of LED colours with lens colours**



Note: Combinations of LED colour with lens colour different from the recommended ones can give a different colour compared to the expected one.



# Selection table for indicator lights





Actuator colour and engraving	With lens	Without lens		
without lens	-	E2 1ILA010		
white	E2 1ILA210	-		
red	E2 1ILA310	-		
green	E2 1ILA410	-		
yellow	E2 1ILA510	-		
blue	E2 1ILA610	-		
orange	E2 1ILA810	-		

# Complete units with indicator lights



Actuator colour and		LED		Article	
engraving		pos. 3 pos. 1			
white	-	LED	-	<b>E2 AC-DXBC0200</b> E2 1 LA210 + E2 1BAC11 + E2 LP1A2V1	
red	-	LED	-	E2 AC-DXBC0201 E2 1ILA310 + E2 1BAC11 + E2 LP1A3V1	
green	-	LED	-	<b>E2 AC-DXBC0202</b> E2 1ILA410 + E2 1BAC11 + E2 LP1A4V1	
yellow	-	LED	-	E2 AC-DXBC0203 E2 1 LA510 + E2 1BAC11 + E2 LP1A2V1	
blue	-	LED	-	E2 AC-DXBC0204 E2 1 LA610 + E2 1BAC11 + E2 LP1A6V1	
orange	-	LED	-	E2 AC-DXBC0205 E2 1ILA810 + E2 1BAC11 + E2 LP1A8V1	

→ For data regarding LED units, please see the respective chapters

## Lenses for E2 •IL indicator lights



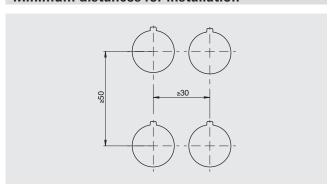
For ordering engraved lenses for E2 1lL indicator lights: replace the dots ••• in the article codes with the engraving code reported on the table at page 148.

Example: white lens for indicator light with "‡" engraving, .

VE LN2A2••• → VE LN2A2L54

Article	Description	Colours	Pieces/ package
VE LN2A20	Lens for indicator lights, white, without engraving	$\circ$	10
VE LN2A30	Lens for indicator lights, red, without engraving		10
VE LN2A40	Lens for indicator lights, green, without engraving		10
VE LN2A50	Lens for indicator lights, yellow, without engraving		10
VE LN2A60	Lens for indicator lights, blue, without engraving		10
VE LN2A80	Lens for indicator lights, orange, without engraving		10
VE LN2AA0	6 lenses for indicator lights, without engraving, colours: white, red, green, yellow, blue, orange		1
VE LN2A2●●●	Lens for indicator lights, white, with engraving	0	1
VE LN2A3●●●	Lens for indicator lights, red, with engraving		1
VE LN2A4●●●	Lens for indicator lights, green, with engraving		1
VE LN2A5●●●	Lens for indicator lights, yellow, with engraving		1
VE LN2A6●●●	Lens for indicator lights, blue, with engraving		1
VE LN2A8●●●	Lens for indicator lights, orange, with engraving		1

## Minimum distances for installation



→ The 2D and 3D files are available at www.pizzato.com

## Accessories

→ More ACCESSORIES on page 143

